





4K 12 MEGAPIX



TL1250

page 5





TL410 page 2

TL936

page 8

4K & Compatible Resolution Lenses Fully Motorized, Compact Size Superior NIR Correction





TL410 family 4K Resolution Day/Night lenses up to 1/1.7" sensors



- ✓ **Ultra high resolution for 4K cameras**, up to 12.4 megapixel, 300 lp/mm
- Available in DC auto-iris, P-iris, and manual iris versions
- ✓ **Fully motorized versions**, or combinations with zoom, focus, iris, IR cut, limit switch; nonmotorized versions also available
- ✓ IR corrected from 435 940nm (true **Day/Night** cameras)
- ✓ Compact design to fit into domes as small as 4" mini-dome size
- ✓ CS-mount, C-mount, and smooth Ø25mm board mount options
- ✓ Used for sensor sizes 1/2.5", 1/2.3",1/2" 1/1.8", and up to 1/1.7" (Sony IMX178, Sony IMX226 for example)

TL410 lens family specifications

11410 lens family specifications					
Focal length	4-10mm				
Image circle	Ø9.4mm at FL 4mm				
Resolution	12.4 megapixel, 300 lp/mm				
F/#	F/1.4 @ 4mm – F/2.4 @ 10mm to close				
Focus Range	0.5m to infinity				
IR Correction	435nm – 940nm (Day/Night)				
Lens length (TTL)	< 64mm				
Back focal length	BFL 8.4mm (in air)				
CRA	< 7°				
Distortion	< 61% at 4mm, < 8% at 10mm				
Relative illumination	>45%				
Lens transmission	>80%				
Weight	69-78g (depending on version)				
Operating temperature	-20C to 60C (<70% humidity, non-condensing)				
Storage temperature	-30C to 70C (<90% humidity, non-condensing)				

Field of view for sensor sizes

Field of view for sensor sizes						
Sensor size	1/1.7"	1/1.8"	1/1.8" 4K*	1/2"	1/2.3"	1/2.5"
Horizontal	112° - 44°	110° - 43°	110° - 43°	93° - 37°	90° - 36°	83° - 33°
Vertical	81° - 33°	71° - 29°	52° - 21°	68° - 28°	67° - 27°	60° - 25°
Diagonal	149° - 55°	139° - 52°	126° - 48°	120° - 46°	117° - 45°	106° - 42°

*4K format = 4000 x 2000 pixels



Lens designation



TL: motorized Blank: C mount

SL: non-motorized R3: motorized zoom, focus, iris R4: motorized zoom, focus, iris, IRC

A: autoiris R5: motorized zoom, focus, iris, with limit

P: P-iris switch for zoom, focus limits

M: manual iris R6: motorized zoom, focus, iris, IRC, with

limit switch for zoom, focus limits

Production versions: (call for other versions)

SL410M-CS (manual lens, manual iris, CS mount)

SL410A-CS (manual lens, DC autoiris, CS mount)

SL410P-CS (manual lens, P-iris, CS mount)

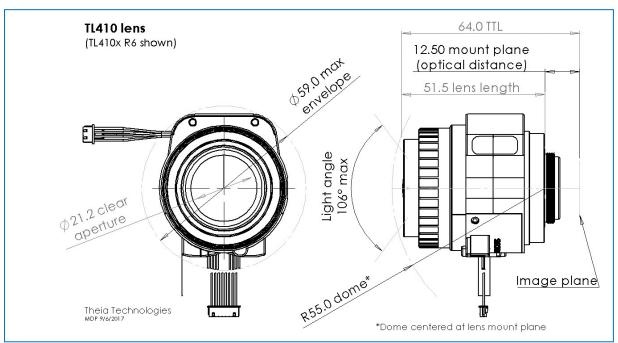
ML410M (manual lens, manual iris, C mount)

TL410A R6-CS (fully motorized, DC autoiris lens)

TL410P R6-CS (fully motorized, P-iris lens)

TL410P R6-25 (fully motorized, P-iris, 25 mount)

Other versions are available by special request and may be added to production depending on volume.



Representative drawing

Zoom/Focus motor specifications (TL410)

		20	om/ Fo	cus moto)r s
Drive	Stepper motor				
	2 phase bipolar drive				
Operation voltage	3.3V (operating ra	ange 2.6~	4.8V)	
Maximum continuous		3.3V	4.0V	4.8V	П
operation time (seconds) for	20C	200s	90s	50s	11
operation voltage and	40C	100s	60s	30s	11
ambient temperature*	60C	40s	30s	15s	1
Coil resistance	28.5Ω	(±7%)			
Gear ratio	1:2025				
Zoom number of steps	4073 steps between hard stops				
Zoom speed range	600pps to 1000pps*				
Zoom cam rotation	85°				
Focus number of steps	9354	steps betwe	en hard s	tops	
Focus speed range	600pps to 1000pps*				
Focus cam rotation	196°				
Focus/zoom connectors	Housing: Molex 51021-0800				
	Termi	nal: Molex 5	50058-800	00	
Cable length	150m	m			

cerrications (TETEO)					
Zoom: Wide -> Tele Focus:					
Near -	> ∞				
Step	A+	A-	B+	B-	
0	Н	L	Н	L	
1	L	Н	Н	L	
2	L	Η	L	Н	
3	Н	L	L	Н	

Pin	Color	Function	Motor	_
1	Brown	A+	Focus	101
2	Red	A-	Focus	
3	Yellow	B+	Focus	
4	Gray/Orange	B-	Focus	
5	Brown	A+	Zoom	101
6	Red	A-	Zoom	
7	Gray/Orange	B+	Zoom	
8	Yellow	B-	Zoom	

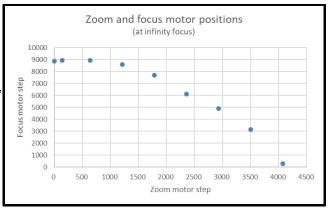
^{*}Do not let motor temperature exceed 92°C. Download Theia's motor temperature calculator at theiatech.com/motortempcalc

Zoom/Focus motor step map (at infinite focus position). PI positions only available with -R5 and -R6 lenses.

Zoom motor	•	Focus motor		
Note	Step	Note	Step	
Hard stop (wide)	4073	Hard stop (far)	9353	
Wide design position	4073	Far focus design	8771	
PI position	154	PI position	8652	
Tele design position	0	Near focus design	188	
Hard stop (tele)	0	Hard stop (near)	0	

Zoom/Focus synchronizing map (observe min/max motor speeds)

Focal length	Zoom motor note	Zoom motor step number	Focus ring note	Focus motor step number
[mm]		[#]		[#]
4.15	Wide end	4073		288
4.96		3501		3149
5.77		2929		4892
6.58		2356		6125
7.39		1784		7687
8.19		1212		8599
9.00		640		8960
9.70		139		8931
9.90	Tele end	0		8871



Notes

- 1. Zoom and focus **motor positions may be affected** by backlash and lost steps during movement. Zoom motor lost steps are tested to <45 over the full 3934 step range. Focus motor lost steps are tested to <30 over the full 8464 step range.
- 2. These motorized lenses are intended for integration into cameras and require motor drivers and controllers. Typically, Theia works with the camera manufacturer to ensure that the camera motor controller matches the lens. It is possible to supply your own motor controller, but Theia cannot guarantee that your motor controller will not damage the lens. Theia does not offer any warranty on the suitability of these motorized lenses for any particular camera. These motorized lenses are **not intended for continuous use** of the motors as in PTZ applications. Theia offers motor control boards that are suitable to control motorized lenses with P-iris. See page 15 for more information.





TL1250 family 4K Resolution Day/Night lenses for 1/1.7" sensors



- ✓ **Ultra high resolution for 4K cameras**, up to 12.4 megapixel, 300 lp/mm
- Available in DC autoiris, P-iris, and manual iris versions
- ✓ **Fully motorized versions**, or combinations with zoom, focus, iris, IR cut, limit switch; nonmotorized versions also available
- ✓ IR corrected from 435 940nm (true **Day/Night** cameras)
- ✓ Compact design to fit into domes as small as 4" mini-dome size
- ✓ CS-mount and smooth Ø25mm board mount options
- ✓ Used for sensor sizes 1/2.5", 1/2.3", 1/2" 1/1.8", and up to 1/1.7" (Sony IMX178, Sony IMX226 for example)

TL1250 lens family specifications

	1 L1230 lens family specifications
Focal length	12-50mm
Image circle	Up to Ø9.4mm at FL 12mm
Resolution	12.4 megapixel, 300 lp/mm
F/#	F/1.8 @ 12mm - F/2.4 @ 50mm to close
IR Correction	435nm – 940nm (Day/Night)
Focus Range	2.0m - infinity
Lens length (TTL)	64mm TTL
Back focal length	8.2mm (in air)
CRA	< 7°
Distortion	< 10% at 12mm, < 2% at 50mm
Relative illumination	>40%
Lens transmission	>80%
Weight	74g
Operating temperature	-20C to 60C (<70% humidity, non-condensing)
Storage temperature	-30C to 70C (<90% humidity, non-condensing)

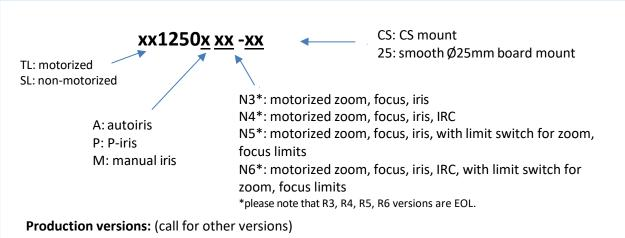
Field of view for sensor sizes

Sensor size	1/1.7"	1/1.8"	1/1.8" 4K*	1/2"	1/2.3"	1/2.5"
Horizontal	36° - 8.6°	36° - 8.6°	35° - 8.5°	30° - 7.4°	30° - 7.2°	27° - 6.7°
Vertical	26° - 6.5°	23° - 5.8°	17° - 4.3°	23° - 5.6°	22° - 5.5°	20° - 5.0°
Diagonal	46° - 11°	44° - 10°	40° - 9.5°	39° - 9.2°	38° - 9°	34° - 8.3°

*4K format = 4000 x 2000 pixels



Lens designation



SL1250M-CS (manual lens, manual iris, CS mount)

SL1250A-CS (manual lens, DC auto iris, CS mount)

SL1250P-CS (manual lens, P-iris, CS mount)

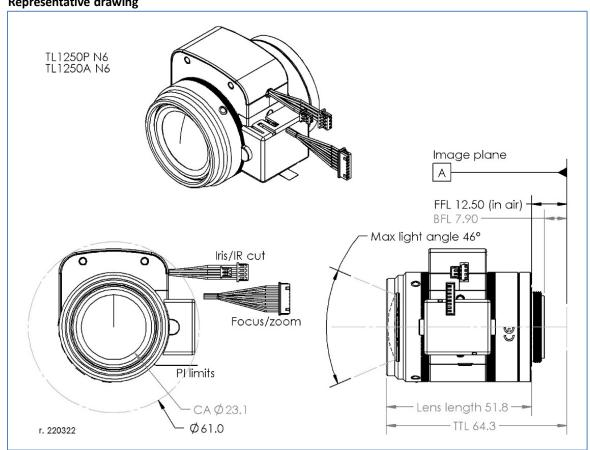
TL1250A N6-CS (fully motorized, DC auto iris lens)

TL1250P N6-CS (fully motorized, P-iris lens)

TL1250P N6-25 (fully motorized, P-iris lens, 25 mount)

Other versions are available by special request and may be added to regular production depending on volume.

Representative drawing





Zoom/Focus motor specifications

Drive	Stepper motor
	2 phase bipolar drive
Operation voltage	3.3V (2.5-3.5V range)
Maximum motor	Do not let motor temperature
temperature*	exceed 120°C
Coil resistance	30.0Ω
Zoom number of steps	3227 steps between hard stops
Zoom speed range**	Up to 1200pps
Zoom cam rotation	75°
Focus number of steps	8390 steps between hard stops
Focus speed range**	Up to 1200pps
Focus cam rotation	195°
Focus/zoom connectors	Housing: Molex 51021-0800
	Terminal: Molex 50058-8000
Cable length	150mm

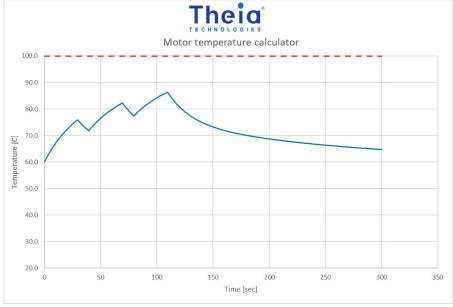
Zoom: Wide -> Tele					
Focus	: Near	-> ∞			
Step	A+	A-	B+	B-	
0	Н	L	Н	L	
1	L	Н	Н	L	
2	L	Н	L	Н	
3	Н	L	L	Н	

Pin	Color	Function	Motor
1	Brown	A+	Focus
2	Red	A-	Focus
3	Orange	B+	Focus
4	Yellow	B-	Focus
5	Brown	A+	Zoom
6	Red	A-	Zoom
7	Orange	B+	Zoom
8	Yellow	B-	Zoom



*Theia's motor temperature calculator can be used to estimate the focus and zoom motor temperatures after a set number of run/ cool down cycles. This can be downloaded from Theia's website (see the QR code below). These motorized lenses are **not intended for continuous use** of the motors as in PTZ applications due to potential over-heating of the lens motors.

The example below shows 60C ambient temperature and 3.5V motor. The motor is driven for 30 seconds (which would generally be longer than normal) with 10 seconds cool down between moves. After 3 moves, the motor is allowed to cool down which takes about 3 minutes.





Motor temperature calculator <u>TheiaTech.com/calculators</u>

**Zoom and focus motor positions may be affected by backlash and lost steps during movement. Lost steps are affected by the driving conditions. It is best to drive the motor between 200pps and 1200pps with 4-12 steps of acceleration/deceleration. Acceleration is especially helpful at higher driving speeds. Within these limits, the lost steps should be <5 steps per full zoom/focus range.

Backlash is variable from lens to lens but should be consistent for each movement of the lens motors. For zoom, expected backlash is approximately 15-20 steps and for focus it is approximately 30-40 steps.

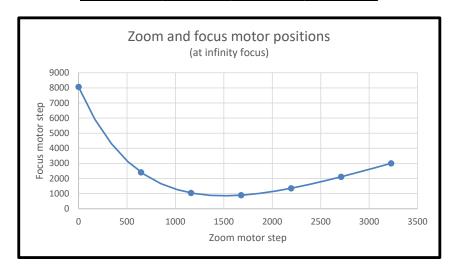


Zoom/Focus motor key steps.

Zoom motor		Focus motor	
Note	Step	Note	Step
Hard stop (wide)	3227	Hard stop (far)	8390
Wide design position	3227	Far focus design	8067
PI position	3119	PI position	7959
Tele design position	0	Near focus design	323
Hard stop (tele)	0	Hard stop (near)	0

Zoom/Focus synchronizing map (observe min/max motor speeds). Due to internal lens variations and back focal length variations in the camera the observed focus motor step will be different than the design position shown below. The lens can be calibrated at a fixed focus/zoom point (infinite object distance and wide angle is best). This focus step difference can be used to offset the design curve at all focal lengths to find the corrected zoom/focus curve for the lens.

Focal length	Zoom motor note	Zoom motor step number	Focus motor step number
[mm]		[#]	[#]
12.36	Wide end	3227	3008
14.83		2710	2117
18.05		2194	1356
22.28		1678	895
27.86		1161	1046
35.20		645	2413
49.00	Tele end	0	8067



Notes:

These motorized lenses are intended for integration into cameras and require motor drivers and controllers. Typically, Theia works with the camera manufacturer to ensure that the camera motor controller matches the lens. It is possible to supply your own motor controller, but Theia cannot guarantee that your motor controller will not damage the lens. Theia does not offer any warranty on the suitability of these motorized lenses for any particular camera. Theia offers motor control boards that are suitable to control motorized lenses with P-iris. See page 15 for more information.



TL936 Motorized Telephoto Day/Night 4K Compatible Megapixel Lens







9mm

36mm

- ✓ Compatible with 4K cameras (1/2.3" Sony IMX172 for example) with 5+ megapixel resolution, 200+ lp/mm for demanding applications
- ✓ **Fully motorized versions**, or combinations with zoom, focus, iris, IR cut, and limit switch
- √ 4x zoom: 9-36mm for long reach and field of view optimization
- ✓ Available in DC auto-iris and P-iris versions
- ✓ IR corrected from 435 940nm (true **Day/Night** cameras)
- ✓ **Compact** design (< 50mm TTL) to fit into domes as small as 4" mini-dome size
- ✓ CS-mount and smooth D25 board mount options
- ✓ For 1/3", 1/2.7" HD, 1/2.5" and 1/2.3" 4K* sensors

TL936 lens family specifications

	11936 lens family specifications
Focal length	9-36mm
Resolution	5+ megapixel, 200+ lp/mm
F/#	F/1.5 to close
IR Correction	435 – 940 nm (Day/Night)
Lens length	<50mm
Focus range	2.5m - infinity
Operating temperature	-20C to 60C (<70% humidity, non-condensing)
Storage temperature	-20C to 70C (<90% humidity, non-condensing)
CS mount slip range	320°

Field of view for sensor sizes

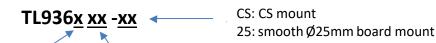
Sensor size Field of view (H) Field of view (V) Field of view (D)

	1/3"	1/2.7" HD	1/2.5"	1/2.3" 4K*
30)° - 7.1°	37° - 8.6°	36° - 8.5°	39° - 10°
22	2° - 5.3°	20° - 4.8°	27° - 6.3°	19° - 5.0°
38	3° - 8.8°	42° - 9.9°	46° - 10.6°	44° - 11°

^{*4}K format 4000x2000 pixels



Lens designation



A: autoiris R3: motorized zoom, focus, iris P: P-iris R4: motorized zoom, focus, iris, IRC

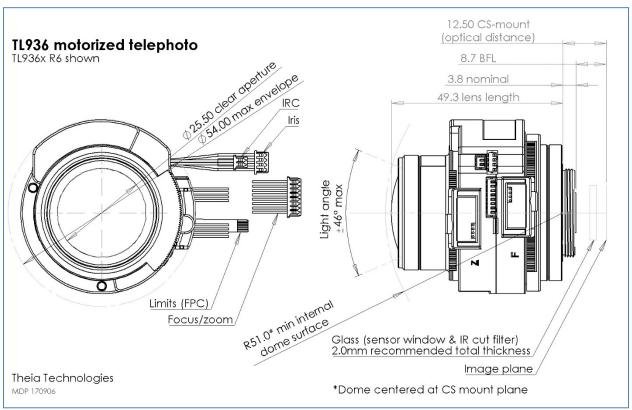
R5: motorized zoom, focus, iris, with limit switch for zoom, focus limits R6: motorized zoom, focus, iris, IRC, with limit switch for zoom, focus limits

Production versions (call for other version):

TL936A R6-CS TL936P R6-CS TL936P R6-25

TL936A R5-CS TL936P R4-CS TL936A R4-CS TL936P R3-CS

Other versions are available by special request and may be added to regular production depending on volume.




Representative drawing

Zoom/Focus motor specifications (TL936)

		20	om/ro	cus mot	or
Drive	Stepper i 2 phase b	motor pipolar dr	ive		
Operation voltage	3.3V (ope	erating ra	nge 2.6~	4.8V)	
Maximum continuous		3.3V	4.0V	4.8V	П
operation time (seconds) for	20C	200s	90s	50s	11
operation voltage and	40C	100s	60s	30s	11
ambient temperature*	60C	40s	30s	15s	
Coil resistance	28.5Ω ±7	%		•	
Gear ratio	1:2308				
Zoom number of steps	2994 ste	os betwe	en hard s	tops	
Zoom speed range	600pps t	o 1000pp	s*		
Zoom cam rotation	57°				
Focus number of steps	5180 steps between hard stops				
Focus speed range	600pps t	o 1000pp	s*		
Focus cam rotation	100°				
Focus/zoom connectors	U	Molex 51 : Molex 5			
Cable length	150mm				

		1	,	
Zoom:	Zoom: Wide -> Tele Focus:			ıs:
Near -	> ∞			
Step	A+	A-	B+	B-
0	Н	L	Н	L
1	L	Н	Н	L
2	L	Н	L	Н
3	Н	L	L	Н
	L	- ' '		

Pin	Color	Function	Motor
1	Brown	A+	Focus
2	Red	A-	Focus
3	Gray	B+	Focus
4	Yellow	B-	Focus
5	Brown	A+	Zoom
6	Red	A-	Zoom
7	Gray	B+	Zoom
8	Yellow	B-	Zoom



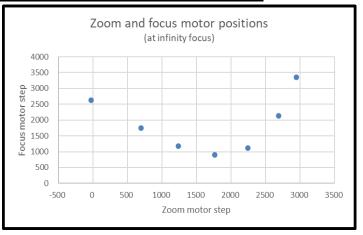
*Do not let motor temperature exceed 92°C. Download Theia's motor temperature calculator at theiatech.com/motortempcalc

Zoom/Focus motor step map (at infinite focus position)

Zoom motor		Focus motor			
	Step	Step		Step	Step
Note	(-R5, -R6)	(-R3, -R4)	Note	(-R5, -R6)	(-R3, -R4)
Hard stop (wide)	-36	0	Hard stop (far)	-52	0
Wide design position	-26	10	Far focus design	-26	26
PI (1) position	0	NA	PI (1) position	0	NA
PI (2) position	2923	NA	PI (2) position	5077	NA
Tele design position	2949	2985	Near focus design	5103	5155
Hard stop (tele)	2959	2995	Hard stop (near)	5129	5181

Zoom/Focus synchronizing map (step numbers based on -R5, -R6 lenses, observe min/max motor speeds)

Focal length	Zoom motor note	Zoom motor step number	Focus motor step number
[mm]		[#]	[#]
9.27	Wide end	-26	2631
12.19		696	1743
15.3		1238	1186
19.47		1764	898
24.56		2245	1117
30.86		2689	2138
35.45	Tele end	2949	3353



Notes:

- 1. Zoom and focus **motor positions may be affected** by backlash and lost steps during movement. Zoom motor lost steps are tested to <20 over the full 2923 step range. Focus motor lost steps are tested to <20 over the full 5077 step range.
- 2. These motorized lenses are intended for integration into cameras and require motor drivers and controllers. Typically, Theia works with the camera manufacturer to ensure that the camera motor controller matches the lens. It is possible to supply your own motor controller, but Theia cannot guarantee that your motor controller will not damage the lens. Theia does not offer any warranty on the suitability of these motorized lenses for any particular camera. These motorized lenses are **not intended for continuous use** of the motors as in PTZ applications. Theia offers motor control boards that are suitable to control motorized lenses with P-iris. See page 15 for more information.




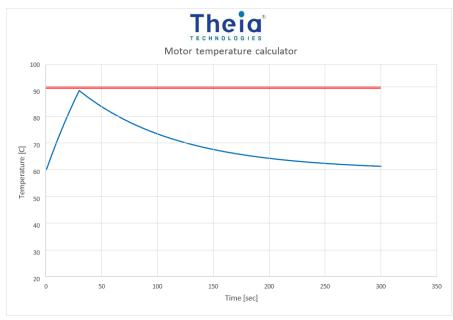
Common Motorized Lens Specifications

Theia's motor temperature calculator can be used to estimate the focus and zoom motor temperatures after a set number of run/ cool down cycles. This can be downloaded from Theia's website (see the QR code below).

Motors require 5 minutes to cool down completely to ambient temperature. Do not let motor temperature exceed 92°C.

The example below shows 60C ambient and 4V motor driven at 1000pps. Motors reach maximum temperature in <30 seconds and should be allowed to cool down. If the motor is run again before complete cool down it will reach maximum temperature in <30seconds.







Motor temperature calculator TheiaTech.com/motortempcalc

Zoom/Focus limit switch

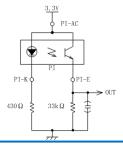
Applicable models: TLxxxA R/N5, TLxxxP R/N5, TLxxxA R/N6, TLxxxP R/N6

19113, 12000 19113, 12000 119110, 125
Photo interrupter
phototransistor
Sharp GP1S396HCPSF
3.3V
>2.2V HIGH
<0.6V LOW
FPC cable
Molex 52746-0671
Molex 52745-0697
Molex 52559-0652
150mm

Pin*	Function	Motor
1	Emitter	Focus
2	Anode/Collector	Focus
3	Cathode	Focus
4	Emitter	Zoom
5	Anode/Collector	Zoom
6	Cathode	Zoom



*cable side pin designation matches Molex 52746-0671 Bottom side contacts connector Recommended circuit for each photo interrupter



DC autoiris motor specifications

Applicable models: TLxxxA R/N3, TLxxxA R/N4, TLxxxA R/N5, TLxxxA R/N6

Drive	DC
Operation voltage	3V (2.5~5.0V)
Max current consumption	26mA
Drive coil resistance	190Ω ±10%
Damper coil resistance	855Ω ±7%

DC Auto iris control is the responsibility of the camera manufacturer; Theia motor control board (see p. 15) does not control the DC auto iris, only the P-iris.

Applicable models: TLxxxA R/N4, TLxxxA R/N6		
Connector type 1 Molex		
Connector type	Housing: Molex 51021-0400 Terminal: Molex 50058-8000	
Cable length	150mm	

Pin	Color	Function
1	Brown	Control -
2	Red	Control +
3	Yellow	Drive +
4	Orange	Drive -



Applicable models: TLxxxA R/N3, TLxxxA R/N5

Connector type 2	CCTV
Connector type	Housing: EYC 221
Cable length	300mm

Pin	Function
1	Control -
2	Control +
3	Drive +
4	Drive -



P-iris motor specifications

Applicable models: TLxxxP R/N3, TLxxxP R/N4, TLxxxP R/N5, TLxxxP R/N6

Applicable models: TLxxxP R/N3, TLxxxP R/N4, TLxxxP R/N5, TLxx		
Stepper motor		
2 phase bipolar drive		
4V (2.7~5.0V)		
Step 1: stop		
Step 2: Full open		
Step 72: Full close		
Step 75: stop		
18°		
200pps		
30Ω ±10% (each phase)		

P-iris: open->close				
Step	A+	A-	B+	B-
0	Н	L	Н	L
1	L	Н	Н	L
2	L	Н	L	Н
3	Н	L	L	Н

Applicable models: TLxxxP R/N4, TLxxxP R/N6

Connector type 1	Molex
Connector type	Housing: Molex 51021-0400 Terminal: Molex 50058-8000
Cable length	150mm

Pin	Color	Function
1	Brown	B+
2	Red	B-
3	Yellow	A+
4	Orange	A-



Applicable models: TLxxxP R/N3, TLxxxP R/N5

Connector type 2	CCTV
Connector type	Housing: EYC 221
Cable length	300mm

Pin	Function	
1	B+	
2	A+	
3	A-	
4	R-	



TL410 P-iris motor map

TETIO I -IIIS IIIOCOI IIIAP		
Step	Aperture Size [mm2]	F/#
1	65.0	1.43 (open)
19	65.0	1.43 (open)
20	63.4	1.50
25	54.0	1.63
30	44.9	1.78
35	36.0	1.98
40	27.7	2.26
45	20.0	2.65
50	13.2	3.26
55	7.5	4.34
60	3.1	6.71
65	0.8	12.86
70	0.1	46.06
72	0.0	Closed

TL1250 P-iris motor map

1L1230 F-III3 IIIOtol IIIap		
Step	Aperture Size [mm2]	F/#
1	95.0	1.84
5	90.8	1.88
10	82.1	1.98
15	72.8	2.10
20	63.4	2.25
25	54.0	2.43
30	44.9	2.67
35	36.0	2.98
40	27.7	3.39
45	20.0	3.98
50	13.2	4.90
55	7.5	6.52
60	3.1	10.10
65	0.8	19.34
70	0.1	69.29
72	0.0	Closed

TL936 P-iris motor map

Ston	Aperture	F/#	
Step	Size [mm2]		
1	95.0	1.54	
5	90.8	1.54	
10	82.1	1.61	
15	72.8	1.71	
20	63.4	1.83	
25	54.0	1.98	
30	44.9	2.17	
35	36.0	2.42	
40	27.7	2.76	
45	20.0	3.24	
50	13.2	3.98	
55	7.5	5.30	
60	3.1	8.20	
65	0.8	15.71	
70	0.1	56.29	
72	0.0	Closed	
	5 10 15 20 25 30 35 40 45 50 55 60 65 70	Step Size [mm2] 1 95.0 5 90.8 10 82.1 15 72.8 20 63.4 25 54.0 30 44.9 35 36.0 40 27.7 45 20.0 50 13.2 55 7.5 60 3.1 65 0.8 70 0.1	



[13] rev 240410

IR Cut/ Selectable Optical Filter Specifications

for N4, R4, N6, R6 lens versions

Electrical specifications		
Drive	DC	
Operating voltage	4.0V	
Maximum switching	300ms	
time		
Drive coil resistance	130Ω	
Connector type	Housing: Molex 51021-0200	
,,	Terminal: Molex 50058-8000	
Cable length	150mm	

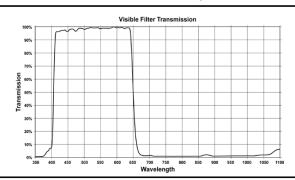
Mode	Pin 1	Pin 2
Filter 1	L	Н
Filter 2	Н	L
Wire color	Red	Black



Filter optical specifications

The lens has 2 internal optical filters which can be selected electronically.

Туре	Visible transmission notch filter
	405 +/- 10nm: T = 50% 420 – 600nm: T >= 93% ave 650 +/- 10nm: T = 50% 700 – 1000nm: T < 5% max 1000 – 1100nm: T < 10% ave

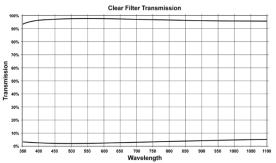


 Clear glass filter

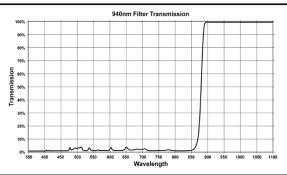
 Type
 AR coated clear glass

 Spectrum
 400 – 650nm: t >= 95%

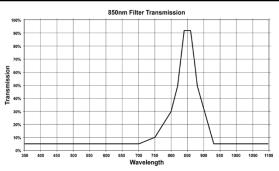
 650 – 1050nm: t >- 93.5%



Long pass filter for 940nm illumination		
Type	Long wave pass filter for	
	940nm illumination	
Spectrum	400 nm – 840 nm: T <= 5%	
'	880 +/- 10 nm: T = 50%	
	900 nm – 980 nm: T => 95%	



IR bandpass filter for 850nm illumination		
Type	Notch filter for 850nm	
	illumination	
Spectrum	400-700nm : T < 5% ave	
'	820 +/- 10nm: T=50%	
	850nm: T >= 93%	
	880 +/- 10nm: T = 50%	
	900-1050 : T < 5% ave	



Other wavelength filters may be possible; please contact us for more information.





MCR IQ™ Motor Control Board

MCR IQ™ 600, MCR IQ™ 500, MCR IQ™ 400

- ✓ Designed to control Theia motorized lenses.
- ✓ Controls P-iris, focus and zoom motors, and IR filter switcher
- √ Reads photo interrupter limit switches
- ✓ Ease of use software included: MCR IQ[™] application with Python driver module and graphical user interface
- ✓ Single 5V supply (via USB or pin connector)
- Over-current and over-temperature protection
- ✓ Supports USB, I2C, and LV-TT-UART communications
- ✓ Small size

	MCR IQ™ 600 assembly	MCR IQ™ 500 assembly	MCR IQ™ 400 board only
Supported lenses	TL1250P, TL936P, TL410P, MI		-
Supported lens versions	-R4, -N4, -R6, -N6	-R3, -N3, -R5, -N5	-R4, -N4, -R6, -N6
Iris Support	P-iris only		
Board size (without	65mm x 46mm x	86mm x 46mm x	60mm x 25mm x
cables)	10mm	14mm	6mm
Weight	15g		10g
Mounting holes	2x M4 with plastic housing		4x M2
Operating voltage	5V (via USB or pin)		
Operating current (single	Approx. 250mA		
motor movement)			
Max operating current	Up to 800mA		
Storage Temperature	-40°C to 100°C		
Operating Temperature	-40°C to 85°C		
Ambient humidity	85% or less (non-condensing)		



MCR IQ™ 600 assembly

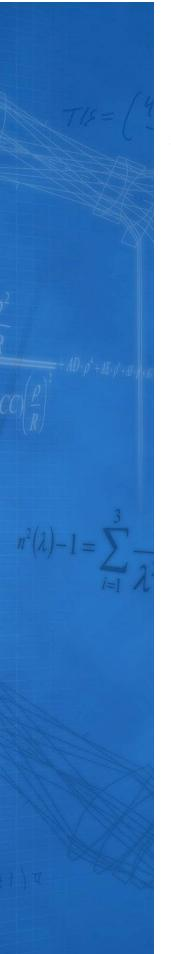


MCR IQ™ 500 assembly

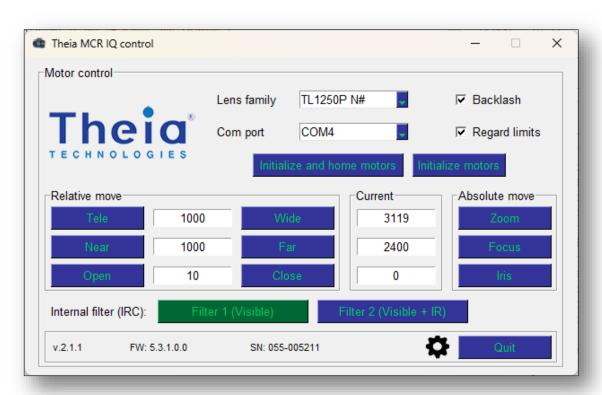


MCR IQ™ 400 board only





For ease of use, Theia has created the MCR IQTM application with graphical user interface (GUI) and Python module to easily send and receive commands from the board. The user doesn't have to worry about formatting the commands for the board. The purchase of the board now includes access to this application through a royalty free license and by using the application software (GUI and/or Python code), the user agrees to the terms of Theia's (standard BSD) license found at theiatech.com/theia BSD





Theia MCR IQ webpage



Theia MCR IQ Operator's Manual

