



# TL1250P-940C R6 4K Resolution Day/Night lens for 1/1.7" sensors

- Ultra high resolution for 4K cameras, up to 12.4 megapixel
- ✓ P-iris for precise aperture control
- ✓ Fully motorized with zoom, focus, iris, IR cut, and limit switches
- Switchable optical filter: IR bandpass filter for 940nm light/ clear glass for visible + NIR light
- ✓ Optional motor control board (MCR600 or MCR400) available for easy integration

- ✓ IR corrected for true Day/Night cameras
- ✓ Compact design to fit into domes as small as 4" mini-dome size
- ✓ CS-mount
- ✓ Used for sensor sizes 1/2.5", 1/2.3", 1/2" 1/1.8", and up to 1/1.7" (Sony IMX178, Sony IMX226 for example)

Focal length (FL)	12-50mm
Mount type	CS-mount
Iris type	P-iris
Image circle	Ø9.4mm at FL 12mm
Resolution	12.4 megapixel
F/#	F/1.8 @ 12mm - F/2.4 @ 50mm to close
IR Correction	440nm – 950nm (Day/Night)
Focus Range	2.0m - infinity
Lens length (TTL)	< 64mm TTL
Back focal length (BFL)	8.2mm (in air)
Chief ray angle (CRA)	< 7°
Geometric distortion	< 10% at 12mm, < 2% at 50mm
Relative illumination	>40%
Lens transmission	>80%
Weight	72g
Operating temperature	-20C to 60C (<70% humidity, non-condensing)
Storage temperature	<ul> <li>-30C to 70C (&lt;90% humidity, non-condensing)</li> </ul>

## Field of view for sensor sizes (12mm - 50mm)

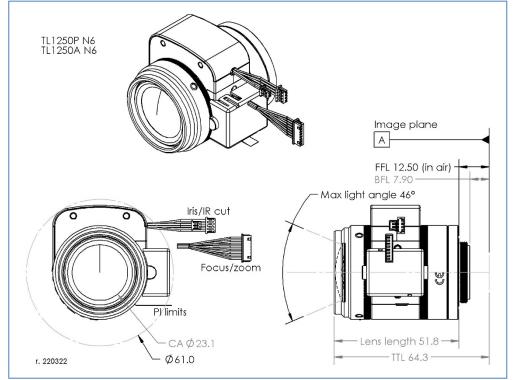
Sensor size	1/1.7"	1/1.8"	1/1.8" 4K*	1/2"	1/2.3"	1/2.5"		
Horizontal	36° - 8.6°	36° - 8.6°	35° - 8.5°	30° - 7.4°	30° - 7.2°	27° - 6.7°		
Vertical	26° - 6.5°	23° - 5.8°	17° - 4.3°	23° - 5.6°	22° - 5.5°	20° - 5.0°		
Diagonal	46° - 11°	44° - 10°	40° - 9.5°	39° - 9.2°	38° - 9°	34° - 8.3°		
*4K forma	at = 4000 x 2000	pixels						



Visit Theia's website for more information about the lenses.



## Lens drawing

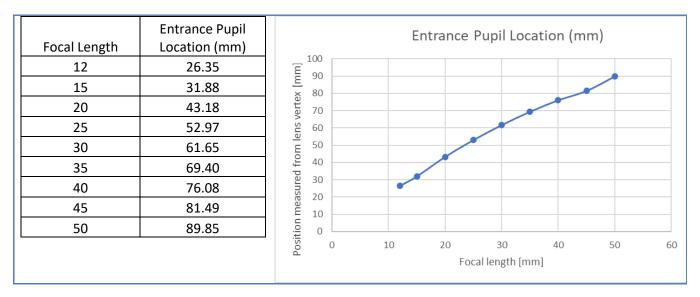




CAD models can be downloaded from <u>TheiaTech.com/1250CAD</u>

#### **Entrance pupil location**

The entrance pupil location is located inside the lens and for the longer focal length, even behind the image sensor position. It is measured from the vertex of the lens at the input side. The lens vertex is 0.5mm below the plastic front ring of the lens.





oom oum rotation				DIOWII	- <b>N</b>	1 0003	
ocus number of steps	8467 steps between hard		2	Red	A-	Focus	1
	stops		3	Orange	B+	Focus	
ocus speed range**	600-1000pps		4	Yellow	B-	Focus	
ocus cam rotation	195°		5	Brown	A+	Zoom	
ocus/zoom	Housing: Molex 51021-0800		6	Red	A-	Zoom	
onnectors	Terminal: Molex 50058-8000		7	Orange	B+	Zoom	
able length	150mm		8	Yellow	B-	Zoom	
tor temperatures after a wnloaded from Theia's	e calculator can be used to estir a set number of run/ cool down o website (see the QR code below	ycles /).	s. This ca	n be		Measure tem	pera
ven for 10 seconds with	60C ambient temperature and 10 seconds cool down between ol down which takes about 4 min	n mov	ves. Afte				2
	Theia						Ļ
Youth I -	Motor temperature calculator						
100							
90							
80							
						HILL STORE	1
70						538° 15 <del>4</del>	
60 50						: 38 <b>19</b> 412	
50							
						temperature cal	
40					<u>Thei</u>	aTech.com/calcu	lator
40					<u>Thei</u>	<u>aTech.com/calcu</u>	lators
					<u>Thei</u>	aTech.com/calcu	lators
40					<u>Thei</u>	aTech.com/calcu	lator

## Zoom/Focus motor specifications

Zoom: Wide -> Tele

A-

L

Н

Н

L

B+

Н

Н

L

L

B-

L

L

Н

Н

Function

A+

Motor

Focus

Focus: Near -> ∞

Н

L

L

Н

Color

Brown

Step A+

0

1

2

3

Pin

1

Stepper motor

exceed 92°C

28.5Ω (±7%)

600-1000pps

stops

75°

2 phase bipolar drive

3.3V (range 2.6-4.8V)

Do not let motor temperature

3256 steps between hard

Drive

Operation voltage

Maximum motor

temperature\*

Coil resistance

Zoom number of steps

Zoom speed range\*\*

Zoom cam rotation

\*\*Zoom and focus **motor positions may be affected** by backlash and lost steps during movement. Lost steps are affected by the driving conditions. It is best to drive the motor between 600pps and 1000pps with 4-12 steps of acceleration/deceleration. Acceleration is especially helpful at higher driving speeds. Within these limits, the lost steps are tested to be <40 steps per full zoom range and <45 steps per full focus range.

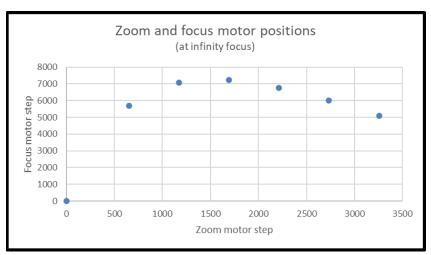
Backlash is variable from lens to lens and move to move. For zoom, expected backlash is approximately 15-20 steps and for focus it is approximately 30-40 steps.

### Zoom/Focus motor step map (at infinite focus position).

Zoom motor		Focus motor		
Note	Step	Note	Step	
Hard stop (wide)	3256	Hard stop (far)	8466	
Wide design position	3256	Far focus design	8140	
PI position	3147	PI position	8031	
Tele design position	0	Near focus design	326	
Hard stop (tele)	0	Hard stop (near)	0	

### Zoom/Focus synchronizing map (observe min/max motor speeds)

Focal length	Zoom motor note	Zoom motor step number	Focus motor note	Focus motor step number
[ <i>mm</i> ]		[#]		[#]
12.36	Wide end	3256		5104
14.83		2735		6007
18.05		2214		6776
22.28		1693		7241
27.86		1172		7080
35.20		651		5687
49.00	Tele end	0		0



## Notes:

These motorized lenses are intended for integration into cameras and require motor drivers and controllers. Typically, Theia works with the camera manufacturer to ensure that the camera motor controller matches the lens. It is possible to supply your own motor controller, but Theia cannot guarantee that your motor controller will not damage the lens. Theia does not offer any warranty on the suitability of these motorized lenses for any particular camera. These motorized lenses are **not intended for continuous use** of the motors as in PTZ applications. Theia offers motor control boards that are suitable to control motorized lenses with P-iris.



## P-iris motor specifications

Drive	Stepper motor
	2 phase bipolar drive
Operating voltage	4V (+/-1)
Number of steps	75 (open to closed)
Basic step angle	18°
Maximum response	200pps
freq.	
Coil resistance	30Ω

P-iris: open->close						
Step	A+	A-	B+	B-		
0	Н	L	Н	L		
1	L	Н	Н	L		
2	L	Н	L	Н		
3	Н	L	L	Н		

#### Connector type 1 (Molex)

	<i>x</i> ,				
Connector type	Housing: Molex 51021-0400	Pin	Color	Function	
-	Terminal: Molex 50058-8000	1	Brown	B+	in the second
Cable length	150mm	2	Red	B-	
		3	Yellow	A+	
		4	Orange	A-	

P-iris motor map						
Step	Aperture Size [mm2]	F/# (at FL=12mm)	Step	Aperture Size [mm2]	F/# (at FL=12mm	
1	95.0	1.84			)	
5	90.8	1.88	40	27.7	3.39	
10	82.1	1.98	45	20.0	3.98	
15	72.8	2.10	50	13.2	4.90	
20	63.4	2.25	55	7.5	6.52	
25	54.0	2.43	60	3.1	10.10	
30	44.9	2.67	65	0.8	19.34	
35	36.0	2.98	70	0.1	69.29	
		1	72	0.0	Closed	
			75	0.0	Closed	

## IR Cut/ selectable optical filter specifications

Electrical specifications				
Drive	DC			
Operating voltage	4.0V			
Drive coil resistance	130Ω			
Connector type	Housing: Molex 51021-0200 Terminal: Molex 50058-8000			
Cable length	150mm			

Mode	Pin 1	Pin 2
Filter 1	L	Н
Filter 2	Н	L
Wire color	Red	Black



**Filter optical specifications** The lens has 2 internal optical filters which can be selected electronically.

Clear glass filter			
Туре	AR coated clear glass	90	
Spectrum	400 – 650nm: t >= 95%	80	
•	650 – 1050nm: t >- 93.5%	70	
	i	60	·
		50	4
			1
		30 An example of the second se	
		20	
			······
		0 350 450 550 650 750 850 950	1050



Туре	Long wave pass filter for	100.00					
51	940nm illumination	90.00					
Spectrum	400 nm – 840 nm: T <= 5%	80.00					
	880 +/- 10 nm: T = 50%	70.00					
	900 nm – 980 nm: T => 95%	60.00					
		50.00					
		40.00					
		30.00					
		20.00					
		10.00					
		0.00 400 4	50 500 55	60 650	700 750 800	850 900	950 1000

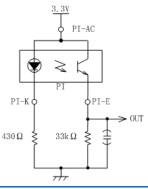
## Zoom/Focus limit switch

Туре	Photo interrupter
	phototransistor
Part model	Sharp GP1S396HCPSF
Operating voltage	3.3V
Output level	>2.2V HIGH
	<0.6V LOW
Connector type	FPC cable
Board-side mating	Molex 52746-0671
connector type (not	Molex 52745-0697
supplied)	Molex 52559-0652
Cable length	150mm

			-			
Pin*	Function	Motor				
1	Emitter	Focus	1			
2	Anode/Collector	Focus	2			
3	Cathode	Focus	4			
4	Emitter	Zoom	5			
5	Anode/Collector	Zoom	6			
6	Cathode Zoom					
*cable side pin designation matches Molex 52746-06						

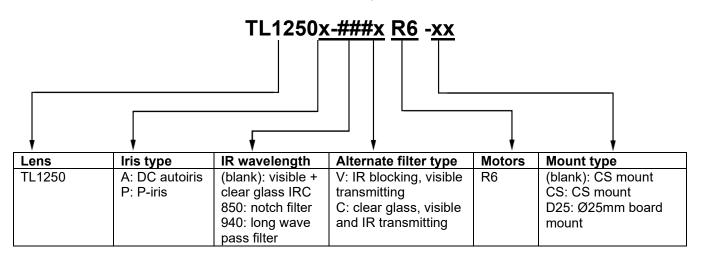
\*cable side pin designation matches Molex 52746-0671 bottom side contacts connector

Recommended circuit for each photo interrupter



## Alternate lens options

There are other lens configurations. The options listed in the table below may or may not be available. Please visit <u>www.theiatech.com</u> to learn more about our other lens options.





Theia ® PN	Varifocal	Mount type	Mount slip ring	Iris type	CCTV iris con.	Molex iris con.	IR corrected (day/night)	Filter switch (vis/clear)	Filter switch (vis/940nm)	Filter switch (clear/940nm)	Zoom motor	Focus motor	PI limits	Focal length	MP rating	f/#	Image circle	Biggest sensor format	[ <i>m</i> ] 00W	Lens Length (to mount)	Lens Length (TTL)	Weight [g]
TL1250A R6	~	cs	~	Α		~	~	~			~	~	PI									72
TL1250A R5	~	cs	~	Α	~		~				~	~	ΡI									75
TL1250A R4	~	cs	~	А		~	~	~			~	~										71
TL1250P R6	~	cs	~	Ρ		~	~	~			~	~	ΡI									68
TL1250P R6 25	~	D25		Ρ		✓	~	~			✓	~	ΡI	12-50	12 (4K)	F/1.8	9.4	1/1.7"	2	52	64.5	70
TL1250P R5	~	cs	~	Ρ	✓		~				✓	✓	ΡI	12-30	12 (4K)	F/ 1.0	5.4	1/1./	2	52	04.5	71
TL1250P R4	~	cs	~	Ρ		~	~	~			~	~										67
TL1250A-940V R6	~	cs	~	Α		~	~		~		~	~	ΡI									72
TL1250P-940V R6	~	cs	~	Ρ		~	~		~		~	~	ΡI									72
TL1250P-940C R6	~	cs	~	Ρ		~	~			~	~	~	ΡI									72
Related versions without motorized zoom and focus																						
SL1250M	~	cs	~	м			~															65
SL1250P	~	cs	~	Ρ	~		~							12-50	12 (4K)	F/1.8	9.4	1/1.7"	2	52	64.5	69
SL1250A	~	cs	~	А	~		~															70

For more information contact

Theia Technologies info@TheiaTech.com www.TheiaTech.com +1-503-570-3296

## **Revisions:**

Version	Change	Reason
220510	Templated spec sheet	Family spec sheet can be reduced for each lens model to simplify spec sheet

