



# TL410 lens family 4K Resolution Day/Night lenses up to 1/1.7" sensors

- Ultra high resolution for 4K cameras, up to 12.4 megapixel
- ✓ Available with P-iris for precise aperture control or DC autoiris
- ✓ Fully motorized with zoom, focus, iris. Some models include IR cut, and limit switches
- Optional motor control board available for easy integration
- ✓ IR corrected for true Day/Night cameras
- ✓ Compact design to fit into domes as small as 4" mini-dome size
- ✓ CS-mount or D25 mount
- ✓ Used for sensor sizes 1/2.5", 1/2.3",1/ 2" 1/1.8", and up to 1/1.7" (Sony IMX178, Sony IMX226 for example)

TL410 lens specifications
4-10mm
Ø9.4mm at FL 4mm
12.4 megapixel
F/1.4 @ 4mm – F/2.4 @ 10mm to close
0.5m to infinity
440nm – 950nm (Day/Night)
< 64mm TTL
8.4mm (in air)
< 7°
< 61% at 4mm, < 8% at 10mm
>45%
>80%
<ul> <li>-20C to 60C (&lt;70% humidity, non-condensing)</li> </ul>
-30C to 70C (<90% humidity, non-condensing)

### Field of view for sensor sizes

Sensor size	1/1.7"	1/1.8"	1/1.8" 4K*	1/2"	1/2.3"	1/2.5"					
Horizontal	112° - 44°	110° - 43°	110° - 43°	93° - 37°	90° - 36°	83° - 33°					
Vertical	81° - 33°	71° - 29°	52° - 21°	68° - 28°	67° - 27°	60° - 25°					
Diagonal	149° - 55°	139° - 52°	126° - 48°	120° - 46°	117° - 45°	106° - 42°					

\*4K format = 4000 x 2000 pixels



Visit Theia's website for more information about the lenses.

## Motor specifications

Focus, zoom motors	
Drive	Stepper motor
	2 phase bipolar drive
Operation voltage	3.3V (range 2.6~4.8V)
Maximum motor	Do not let motor temperature
temperature*	exceed 92°C
Coil resistance	28.5Ω (±7%)
Zoom number of steps	1:2025
Zoom speed range	4073 steps between hard
	stops
Zoom cam rotation	600pps to 1000pps
Focus number of steps	85°
Focus speed range	9354 steps between hard
-	stops
Focus cam rotation	196°

Iris motor (p-iris)	
Drive	Stepper motor
	2 phase bipolar drive
Operating voltage	4V (+/-1)
Number of steps	75
Basic step angle	18°
Maximum response	200 pps
freq.	
Coil resistance	30Ω (each phase)

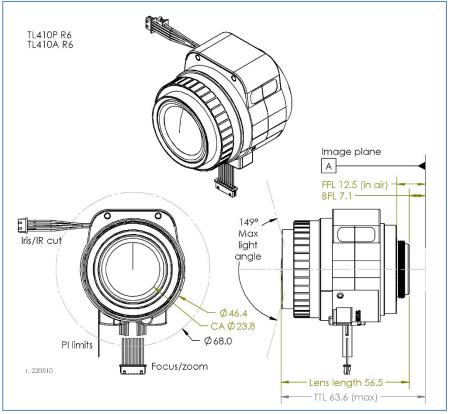
# Iris motor (DC autoiris)

Drive	DC
Operation voltage	3V (2.5~5.0V)
Max current	22mA
consumption	
Drive coil resistance	190Ω
Damper coil	855Ω
resistance	

IR cut (on some mode	els)	IR cut optical versions					
Drive	DC	The IR cut will switch between two filters. Most lenses					
Operating voltage	4.0V	use visible bandpass (405-650nm) and clear glass					
Drive coil resistance	130Ω	(405-1100nm).					
Connector type	Housing: Molex 51021-0200 Terminal: Molex 50058-8000	There are some models that include filters for 940nm (long pass >880nm) with either visible or clear glass					
		alternate filter.					
Limit switches (on sor	ne models)	Limit switches allow the driver to find the home					
Туре	Photo interrupter Phototransistor (open emitter)	position without driving the motor against the hard					
	Photo interrupter	position without driving the motor against the hard stop. From this home position, the motor steps can be					
Туре	Photo interrupter Phototransistor (open emitter)	position without driving the motor against the hard stop. From this home position, the motor steps can be monitored to prevent the motor from hitting the hard					
Type Part model	Photo interrupter Phototransistor (open emitter) Sharp GP1S396HCPSF 3.3V >2.2V HIGH	position without driving the motor against the hard stop. From this home position, the motor steps can be					
Type Part model Operating voltage	Photo interrupter Phototransistor (open emitter) Sharp GP1S396HCPSF 3.3V	position without driving the motor against the hard stop. From this home position, the motor steps can be monitored to prevent the motor from hitting the hard					



### **Typical lens drawing**

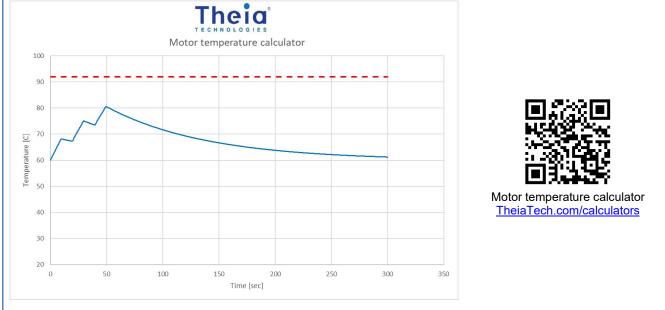




CAD models can be downloaded from <u>TheiaTech.com/410CAD</u>

#### Motor temperature model

The example below shows 60C ambient temperature and 3.5V motor. The motor is driven for 10 seconds with 10 seconds cool down between moves. After 3 moves, the motor is allowed to cool down which takes about 4 minutes.

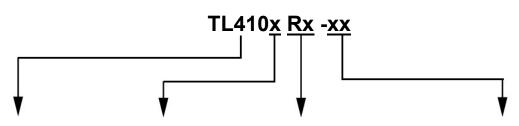


\*\*Zoom and focus **motor positions may be affected** by backlash and lost steps during movement. Lost steps are affected by the driving conditions. It is best to drive the motor between 600pps and 1000pps with 4-12 steps of acceleration/deceleration. Acceleration is especially helpful at higher driving speeds. Within these limits, the lost steps are tested to be <40 steps per full zoom range and <30 steps per full focus range.



### Lens models

The options listed in the table below may or may not be available. More detailed specifications can be found on Theia's website for the available lens models. Please visit <u>www.theiatech.com</u> to learn more about our other lens options.



Lens	Iris type	Motor configuration	Mount type
TL410	A: DC autoiris	R3	(blank): CS mount
	P: P-iris	R4	CS: CS mount
		R5	D25: Ø25mm board mount
		R6	

Theia ® PN	Varifocal	LOT® technology	Mount type	Mount slip ring	Iris type	CCTV iris con.	Molex iris con.	IR corrected (day/night)	IR cut switch	Zoom motor	Focus motor	PI limits	Focal length	MP rating	f/#	Image circle	Biggest sensor format	[m] OOM	Lens Length (to mount)	Lens Length (TTL)	Weight [g]									
TL410A R6	1		cs	~	А		~	~	~	~	~	PI									78									
TL410A R5	~		cs	~	А	~		~		~	~	PI									80									
TL410A R4	~		cs	~	А		~	~	~	~	~		4-10 12 (4k									77								
TL410P R6	~		cs	~	Ρ		✓	~	~	~	~	PI			4 10	4 10	4 10		4 10	4.10			a 10 12 (4K)	12 (44)	f/1.4 9.4	9.4	1/1.7"	0.5	51.5	64
TL410P R6 25	~		D25		Ρ		✓	~	~	~	~	PI		12 (4K)	Z (4K) 1/1.4	5.4	1/1./	0.5	51.5	04	78									
TL410P R5	~		cs	~	Ρ	~		~		~	~	PI											77							
TL410P R4	~		cs	~	Ρ		~	~	~	~	~											74								
TL410P R3	~		cs	~	Ρ	~		~		~	~										76									
			R	ela	ate	d v	ers	ior	is v	vitl	าอเ	ut n	notoriz	zed zoc	om and	focus														
SL410M	~		cs	~	м			~													72									
SL410P	~		cs	~	Ρ	~		~					4-10		f/1.4	9.4	1/1.7"		51.5	64	75									
SL410A	~		cs	~	Α	~		~					- 4-10	- 4-10	4-10	4-10	4-10	12 (414)	1/1.4	9.4	1/1./	0.5			78					
ML410M	~		cs	~	м			~						12 (4K)				0.5			67									
ML610P	~		с	~	Ρ			~					6-10		f/1.6	11.0	2/3"		46.5	64	74									
ML610M	~		с	~	м			~					0-10		1/1.0	11.0	2/3				70									

For more information contact Theia Technologies

info@TheiaTech.com www.TheiaTech.com +1-503-570-3296

Revisions

Version	Change	Reason
220401	Templated spec sheet	Family spec sheet can be reduced for each lens model to
		simplify spec sheet
220516	Alternate lens table	Updated to separate non-motorized versions

