



ML410P R6 CS 4K Resolution Day/Night lenses up to 1/1.7" sensors

- Ultra high resolution for 4K cameras, up to √ 12.4 megapixel
- P-iris for precise aperture control
- Fully motorized with zoom, focus, iris, IR √ cut, limit switches
- Optional motor control board (MCR600 or \checkmark MCR400) available for easy integration
- IR corrected for true Day/Night cameras \checkmark
- \checkmark Compact design to fit into domes as small as 4" mini-dome size
- C mount \checkmark
- ✓ Used for sensor sizes 1/2.5", 1/2.3",1/ 2" 1/1.8", and up to 1/1.7" (Sony IMX178, Sony IMX226 for example)

F L Back fo Chief Geo Rela Le Operat Stora

	TL410 lens specifications
Focal length (FL)	4-10mm
Mount type	C mount
Iris type	P-iris
Image circle	Ø9.4mm at FL 4mm
Resolution	12.4 megapixel
F/#	F/1.4 @ 4mm – F/2.4 @ 10mm to close
Focus Range	0.5m to infinity
IR Correction	440nm – 950nm (Day/Night)
ens length (TTL)	< 64mm TTL
ocal length (BFL)	8.4mm (in air)
f ray angle (CRA)	< 7°
ometric distortion	< 61% at 4mm, < 8% at 10mm
lative illumination	>45%
ens transmission	>80%
Weight	75g
ating temperature	 -20C to 60C (<70% humidity, non-condensing)
rage temperature	-30C to 70C (<90% humidity, non-condensing)

Field of view for sensor sizes

Sensor size	1/1.7"	1/1.8"	1/1.8" 4K*	1/2"	1/2.3"	1/2.5"		
Horizontal	112° - 44°	110° - 43°	110° - 43°	93° - 37°	90° - 36°	83° - 33°		
Vertical	81° - 33°	71° - 29°	52° - 21°	68° - 28°	67° - 27°	60° - 25°		
Diagonal	149° - 55°	139° - 52°	126° - 48°	120° - 46°	117° - 45°	106° - 42°		
*11/ format	*41/ format = 4000 x 2000 pixela							

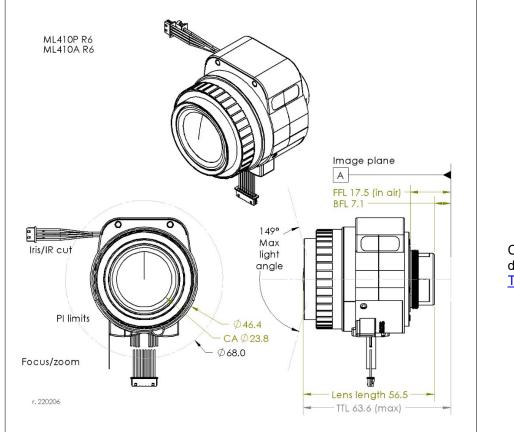
4K format = 4000 x 2000 pixels



Visit Theia's website for more information about the lenses.



Lens drawing

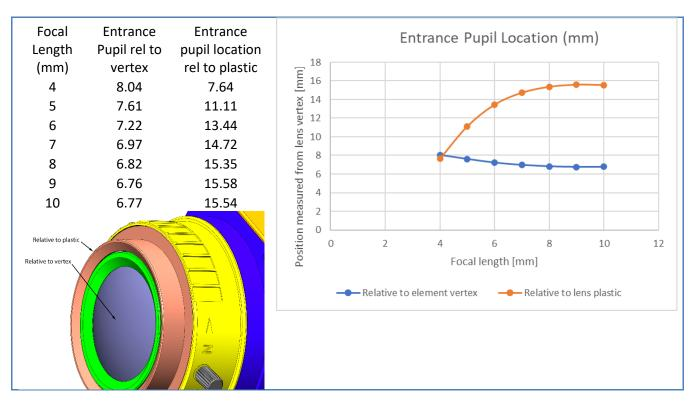




CAD models can be downloaded from <u>TheiaTech.com/410CAD</u>

Entrance pupil location

The entrance pupil location is inside the lens. The first lens element vertex or the lens plastic can be used as a reference to find the location.





Zoom/Focus motor specifications

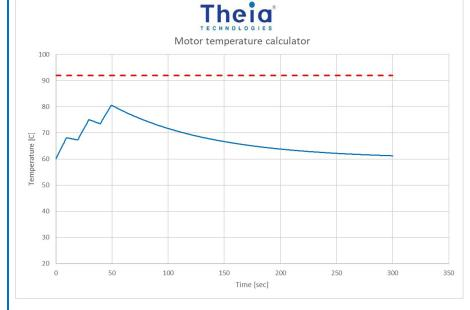
Drive	Stepper motor
	2 phase bipolar drive
Operation voltage	3.3V (range 2.6~4.8V)
Maximum motor	Do not let motor temperature
temperature*	exceed 92°C
Coil resistance	28.5Ω (±7%)
Zoom number of steps	4073 steps between hard
	stops
Zoom speed range	600pps to 1000pps
Zoom cam rotation	85°
Focus number of steps	9354 steps between hard
	stops
Focus speed range	600pps to 1000pps
Focus cam rotation	196°
Focus/zoom	Housing: Molex 51021-0800
connectors	Terminal: Molex 50058-8000
Cable length	150mm

Zoom: Wide -> Tele Focus: Near -> ∞								
Step	Step A+ A- B+ B-							
0	0 H L H L							
1	1 L H H L							
2 L H L H								
3	Н	L	L	Н				

Pin	Color	Function	Motor	
1	Brown	A+	Focus	
2	Red	A-	Focus	(00)
3	Yellow	B+	Focus	
4	Gray/Orange	B-	Focus	
5	Brown	A+	Zoom	1
6	Red	A-	Zoom	
7	Gray/Orange	B+	Zoom	_
8	Yellow	B-	Zoom	

*Theia's motor temperature calculator can be used to estimate the focus and zoom motor temperatures after a set number of run/ cool down cycles. This can be downloaded from Theia's website (see the QR code below).

The example below shows 60C ambient temperature and 3.5V motor. The motor is driven for 10 seconds with 10 seconds cool down between moves. After 3 moves, the motor is allowed to cool down which takes about 4 minutes.





Measure temperature

Motor temperature calculator <u>TheiaTech.com/calculators</u>

Zoom and focus **motor positions may be affected by backlash and lost steps during movement. Lost steps are affected by the driving conditions. It is best to drive the motor between 600pps and 1000pps with 4-12 steps of acceleration/deceleration. Acceleration is especially helpful at higher driving speeds. Within these limits, the lost steps are tested to be <40 steps per full zoom range and <30 steps per full focus range.

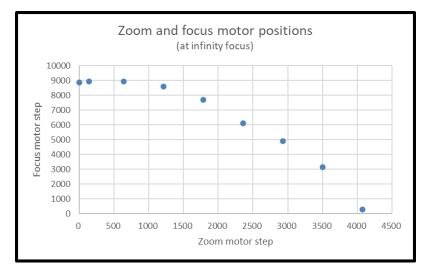


Zoom/Focus motor step map (at infinite focus position). PI positions only available with -R5 and -R6 lenses.

Zoom motor		Focus motor		
Note	Step	Note Step		
Hard stop (wide)	4037	Hard stop (far)	9269	
Wide design position 4037		PI position	8574	
PI position	152			
Tele design position	0			
Hard stop (tele)	0	Hard stop (near)	0	

Zoom/Focus synchronizing map (observe min/max motor speeds)

Focal length	Zoom motor note	Zoom motor step number	Focus ring note	Focus motor step number
[<i>mm</i>]		[#]		[#]
4.15	Wide end	4073		288
4.96		3501		3149
5.77		2929		4892
6.58		2356		6125
7.39		1784		7687
8.19		1212		8599
9.00		640		8960
9.70		139		8931
9.90	Tele end	0		8871



Notes:

These motorized lenses are intended for integration into cameras and require motor drivers and controllers. Typically, Theia works with the camera manufacturer to ensure that the camera motor controller matches the lens. It is possible to supply your own motor controller, but Theia cannot guarantee that your motor controller will not damage the lens. Theia does not offer any warranty on the suitability of these motorized lenses for any particular camera. These motorized lenses are **not intended for continuous use** of the motors as in PTZ applications. Theia offers motor control boards that are suitable to control motorized lenses with P-iris.



P-iris motor specifications

Drive	Stepper motor
	2 phase bipolar drive
Operating voltage	4V (+/-1)
Number of steps	75
Basic step angle	18°
Maximum response	200 pps
freq.	
Coil resistance	30Ω (each phase)

P-iris: open->close					
Step	A+	A-	B+	B-	
0	Н	L	Н	L	
1	L	Н	Н	L	
2	L	Н	L	Н	
3	Η	L	L	Η	

Connector type 1 (Molex)

Housing: Molex 51021-0400 Terminal: Molex 50058-8000
150mm

Pin	Color	Function	
1	Brown	B+	
2	Red	B-	
3	Yellow	A+	
4	Orange	A-	

	P-iris motor map							
Step	Aperture Size [mm2]	F/#		Step	Aperture Size [mm2]	F/#		
1	65.0	1.43 (open)		40	27.7	2.26		
5	65.0	1.43 (open)		45	20.0	2.65		
10	65.0	1.43 (open)		50	13.2	3.26		
15	65.0	1.43 (open)		55	7.5	4.34		
19	65.0	1.43 (open)		60	3.1	6.71		
20	63.4	1.50		65	0.8	12.86		
25	54.0	1.63		70	0.1	46.06		
30	44.9	1.78	1	72	0.0	Closed		
35	36.0	1.98		75	0.0	Closed		



IR Cut specifications

Electrical specifications							
Drive	DC						
Operating voltage	4V						
Drive coil resistance	130Ω						
Connector type	Housing: Molex 51021-0200						
	Terminal: Molex 50058-8000						
Cable length	150mm						

Mode	Pin 1	Pin 2
Day (IR filter)	L	Н
Night (clear filter)	Н	L
Wire color	Red	Black

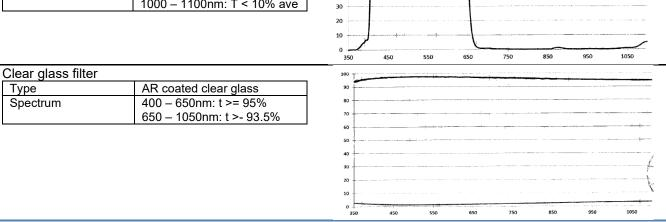


Filter optical specifications

The lens has 2 internal optical filters which can be selected electronically.

Visible bandpass filter

Туре	Visible transmission notch						
	filter						
Spectrum	405 +/- 10nm: T = 50%						
	420 – 600nm: T >= 93% ave						
	650 +/- 10nm: T = 50%						
	700 – 1000nm: T < 5% max						
	1000 – 1100nm: T < 10% ave						



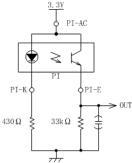
	Zoom/F	ocus lim
Туре	Photo interrupter phototransistor	Pi 1
Part model	Sharp GP1S396HCPSF	2
Operating voltage	3.3V	3
Output level	>2.2V HIGH <0.6V LOW	4
Connector type	FPC cable	6
Board-side mating connector type (not supplied)	Molex 52746-0671 Molex 52745-0697 Molex 52559-0652	*ca bot Ree
Cable length	150mm	

nit switch

Pin*	Function	Motor	1.
1	Emitter	Focus	2 =
2	Anode/Collector	Focus	3
3	Cathode	Focus	4
4	Emitter	Zoom	5
5	Anode/Collector	Zoom	6
6	Cathode	Zoom	

able side pin designation matches Molex 52746-0671 ottom side contacts connector

ecommended circuit for each photo interrupter





Alternate lens options

There are other options for motor configurations, iris types, and mount types. Please visit <u>www.theiatech.com</u> to learn more about our other lens options and to download the datasheets for other lenses.

Theia ® PN	Varifocal	LOT® technology	Mount type	Mount slip ring	Iris type	CCTV iris con.	Molex iris con.	IR corrected (day/night)	IR cut switch	Zoom motor	Focus motor	PI limits	Focal length	MP rating	f/#	lmage circle	Biggest sensor format	[m] QOM	Lens Length (to mount)	Lens Length (TTL)	Weight [g]
TL410A R6	~		cs	~	А		~	~	~	~	~	PI									78
TL410A R5	✓		cs	~	А	~		~		~	~	ΡI		4-10 12 (4K)	ік) f/1.4	9.4	1/1.7"	0.5			80
TL410A R4	~		cs	✓	А		~	~	~	~	~								51.5		77
TL410P R6	~		cs	~	Ρ		✓	~	~	~	~	ΡI								64	75
TL410P R6 25	~		D25		Ρ		~	~	~	~	~	PI	4-10							04	78
TL410P R5	~		cs	~	Ρ	✓		~		~	~	PI									77
TL410P R4	~		cs	~	Ρ		✓	✓	~	~	~										74
TL410P R3	~		cs	~	Ρ	~		~		~	~										76
			R	lela	ate	d v	ers	ior	ıs v	vitl	າວເ	ut n	notoriz	zed zoo	m and	focus					
SL410M	~		cs	~	м			~							f/1.4 () f/1.6	9.4					72
SL410P	~		cs	~	Ρ	~		~					4-10	10 12 (4K) 10			1/1 7"		51.5	64	75
SL410A	✓		cs	~	Α	~		~									1/1.7"	0.5			78
ML410M	~		cs	~	м			~										0.5			67
ML610P	~		с	~	Ρ			✓									2/3"		46.5	64	74
ML610M	~		с	~	м			~					0-10				2/3				70

For more information contact Theia Technologies

info@TheiaTech.com <u>www.TheiaTech.com</u> +1-503-570-3296

Revisions

Version	Change	Reason
220401	Templated spec sheet	Family spec sheet can be reduced for each lens model to simplify spec sheet
220516	Alternate lens table	Updated to separate non-motorized versions
220920	Formatting error in focus/zoom motor table	Row data and headers were on different rows
	Remove near focus/far focus positions	Not relevant to customers, removed for clarity

